

Name: Grade:

skolelærerlife.dk



Look closely at words and pictures. You will need them later in the booklet.



a Christmas card



a Christmas tree



a snowman



Rudolph



Santa Claus



a Christmas present



a Christmas sweater



the Grinch



a bell

#### Draw a line

Look at the pictures and draw a line from text to picture.



Santa Claus

a bell





Rudolph

a Christmas present





a Christmas sweater









a snowman



## Is it true?

Read the sentences and answer Yes or No.



	Yes	No
There is a red sleigh.		
There are three snowmen.		
Everyone is wearing Santa hats.		
There's snow on the ground.		
There are bells in the sleigh.		
There's light in the houses.		
There's a boy with a red nose.		
The snowmen are wearing black hats.		

#### Write the sentence

Find the right sequence and write a sentense.

2 my It's Christmas card.  Write the sentence here:
a building I'm snowman.  Write the sentence here:
tree. pretty my It's  Write the sentence here:
Here my is present.  Write the sentence here:

Do you remember the Christmas words? Write them in the boxes.



















Look closely at the pictures and the words. You will need them later in the booklet.













a Christmas bauble



a snowflake



a wish list




a Christmas wreath



an angel

# Which go together?

Read the words on the Christmas baubles. Color the baubles that go together – word and picture – the same color.



# What goes together?

Read the text and draw a line to the correct picture.

1 I love candy canes.



2 Do you have red Christmas baubles? •



3 There's Santa's sleigh.



4 Look! Beautiful snowflakes are falling. (



5 Do you want my wish list?



6 There's a beautiful angel.



7 Did you see the nice Christmas wreath?



8 Do you want to light the Advent wreath?

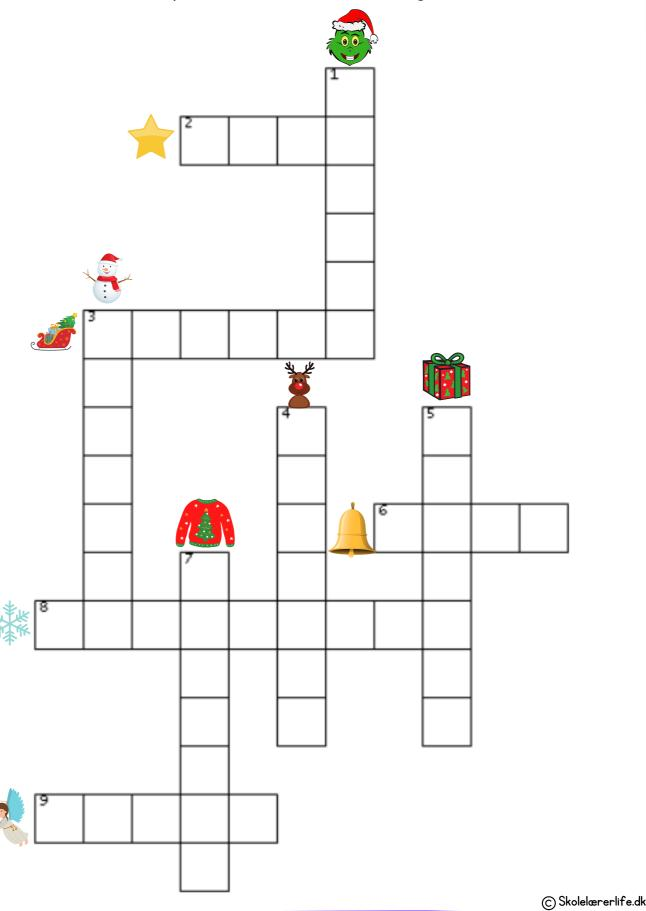


9 I see a beautiful star.



# Crosswords

Look at the pictures and write the right words.




Do you remember the Christmas words? Write them in the boxes.





















Look closely at words and pictures. You will need them later in the booklet.



a chimney



a mistletoe



a Santa sack



elves



a Santa hat



reindeer



a Christmas stocking



snowing



Christmas lights

#### Word search

Find ten hidden words.

J H B S S Z J S J C U F J E H U Ι S A H E Æ S H S S A E I N R G E E Æ N G E E S H E E Ι E E N T S S A R A E N U H 0 Å G A I K Α Ι N E R E D E R D N S A E Ø N 0 N K J W M S S S R R N H N E R S E N I R

#### Find the words:

CHIMNEY SLEIGH SNOW STAR SANTA ELVES MISTLETOE REINDEER SNOWMAN

#### Read and color

Read below how to color the pictures.

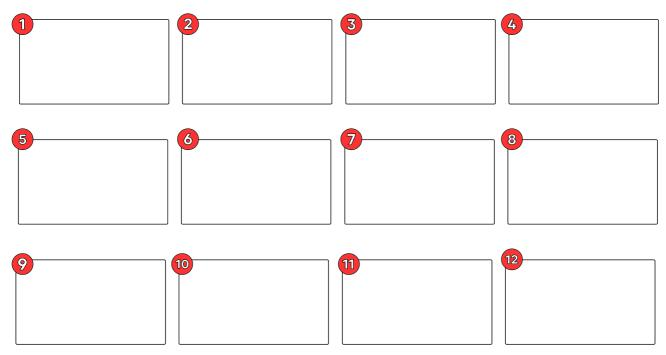


- 1 Color the star and the bells yellow.
- Color the tree green and the trunk brown.
- 3 Color the candy cane red and white.
- 4 Color the Christmas wreath green and red.
- 6 Color the snowman's hat black.
- 6 Color the Christmas sweater red and blue.
- 7 Color the Christmas stocking red and green.
- 8 Color the rest as you like.

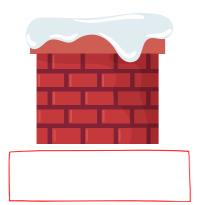
## Find and write

Write the right Christmas word in the right box.





Do you remember the Christmas words? Write them in the boxes.




















#### Break the code

Match picture and letter and write the right letter above the right picture. Then switch the letters and write the real word on the line.












# My Christmas


What do you like the most about Christmas? Draw and write about four things you like about the season.





#### Word search

Find ten hidden words.



#### Find the words:

CHIMNEY SLEIGH SNOW STAR SANTA ELVES MISTLETOE REINDEER SNOWMAN