
The Great Easter Booklet



Name: Grade:

Look at the words and the pictures. See if you can remember them. You will need them later in the booklet.













chocolate

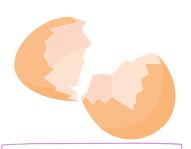


a carrot





a lamb




an eggshell

Draw Lines

Look at the pictures and draw a line to the correct word.



a lamb




Easter eggs




chocolate




a basket



a daffodil




a carrot



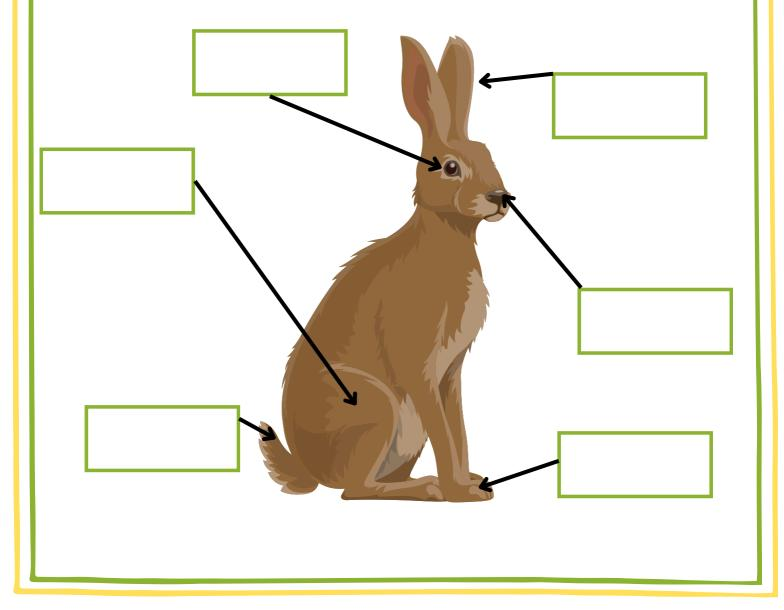
an Easter Bunny





Read, Cut and Glue

Read the words in the boxes. Cut them out and glue them in the correct squares.




3<

ear	nose	paw
tail	leg	eye

What Belongs Together?

Read all the words in the eggs. Colour the two eggs that matches picture and text the same colour.



Yes or No?

Read the sentences and answer either YES or NO.



	YES	NO
It is an Easter Bunny.		
The Easter Bunny is brown.		
The Easter Bunny is standing with a net.		
It is pink on the belly.		
The Easter bunny has 6 Easter eggs in the net.		
It has green eyes.		
You can see the Easter Bunny's teeth.		
The Easter Bunny is pink in the ears.		

Easter Mess

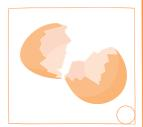
The Easter words are all mixed up. Help write the words correctly in the boxes and find the picture that matches.
































Do you remember? Write the correct words in the boxes.






















Look at the words and the pictures. See if you can remember them. You will need them later on in the booklet.



Easter egg hunt



candy



a family



spring



a sun




an egg



a tulip



April



a sheep

Draw Lines


Look at the picture and draw a line to the correct word.



a sheep


an egg







April

Easter egg hunt






a family



a tulip

candy




APR

a sun


What Belongs Together?

Read all the words in the eggs. Colour the two eggs that matches picture and text the same colour.



Read, Cut and Glue


Read the words in the boxes. Cut them out and glue them in the correct squares.



toe	eggshell	wing
beak	eye	cheek

Yes or No?

Read the sentences and answer either YES or NO.



There is an Easter Bunny.

There are three sheep.

There are five Easter eggs.

The sun is shining.

The Easter Bunny is eating a cucumber.

The chick is orange on the belly.


You can see the Easter Bunny's teeth.


There are Easter eggs with dots on.

Easter Mess

The Easter words are all mixed up. Help write the words correctly in the boxes and find the picture that matches it.





































Do you remember? Write the correct words in the boxes.























A or An?

Colour the eggs the correct colour.

an a © Skolelærerlife.dk

Read and Color

Colour the things in the picture as instructed.




- 1 Color the Easter Bunny grey.
- Color the Easter Bunny's ears pink on the inside.
- 3 Color the carrots orange and green.
- Color the first egg pink and yellow.
- 5 Color the second egg purple and orange.
- 6 Color the third egg blue and green.
- 7 Color the fourth egg purple and pink.
- 8 Draw a sun and a cloud on top.

Mix and Match

Make sure that the pictures and sentences match. Draw a line to the correct sentence. Write the correct number in the circle under the pictures.









- 1 The chick is sitting
- The chick has
- The chick is standing
- 4 The beak

an eggshell on its head.

is orange.

in an eggshell.

upside down in the eggshell.

